













GREATER PORTLAND REGIONAL MAP KEY SECTORS



Greater Portland Inc (GPI) is a regional partnership helping companies expand and locate to the Portland-Vancouver area, which includes seven counties and covers two states. Leveraging the region's assets, GPI and its partners work in lockstep to nurture and recruit businesses that bolster the local economy and promote long-term job growth.

#### **OUR MISSION**

As the regional partnership, Greater Portland helps companies expand and locate to the Portland-Vancouver metro area. Our mission is simple yet bold. In collaboration with local and state partners, Greater Portland will position the region as one of the nation's most competitive and vibrant metropolitan economies.

#### GREATER PORTLAND GETS RESULTS.

As a public/private partnership, GPI unites forward-thinking leaders in shaping the economic future of our region. Our work positions the region as a global center for high-quality economic growth.









CONTACT FORM



# The Greater Portland Region

#### 1 Think It

Greater Portland thrives on the constant melding of right-brain resourcefulness and left-brain levelheadedness. When those two things collide, they create a work environment that lends itself to innovative solutions to very real business problems. The region's affordable startup costs, inexpensive electricity and reasonable real estate help make it all possible.

#### 2 Make it

More than 177,000 Greater Portland residents are employed in manufacturing — twice that of Denver and Austin combined — up 7% in the last 5 years.

By 2017 manufacturing employment is expected to grow 13% — the strongest growth of any major metro on the West Coast.

#### 3 Ship it.

Greater Portland lays claim to two ports — the Ports of Portland and Vancouver — giving the region easy and direct access to overseas markets. Greater Portland exported \$21.2 billion — more than Austin, Denver and Sacramento combined — in goods and services in 2010 — up 11% in five years.

#### 4 Miles of Beautiful Beaches

Day trip or overnight at one of the many towns along Oregon's 365-mile public coastline. You'll find rugged cliffs, evergreen forests, sandy beaches and a world-class aquarium. Driving distance from Portland to Cannon Beach = 80 miles / 128 km

#### 5 Farm to Table

With over 230 organic local farms helping supply over 40 organic farmers markets, and restaurants — including 12 chefs and two restaurants named as semifinalists in the 2013 James Beard Awards — Greater Portland is a major foodie destination.

### 6 Suburban & Rural Delights

The region is home to nationally renowned golf courses, award-winning wineries, outdoor recreational activities and more. The county has over 25 wineries. Touring the area will take you through lush agricultural lands and bucolic communities.

#### 7 The Rose City

Portland has been described as America's most European city. It's a great walking and biking city, with plenty of public transportation, a progressive atmosphere that celebrates the arts, a culture of great food, artisan coffee, beer and wine and neighborhoods chock-full of shops selling handmade clothes, crafts and furniture.

#### 8 Brain Trust

mathematical talent base, approximately 30,000 workers, is 13% larger than the U.S. average.

#### 9 Recreational Wonderland

Skamania County, located in the heart of the Columbia River Gorge, consists of 1,672 square miles of the most scenic and diverse landscape in the world, including the Columbia Gorge National Scenic Area, Mount St. Helens National Volcanic Monument, and an abundance of wilderness areas in which to enjoy the great outdoors

### 10 Modest Cost of Living

Cost of living for Greater Portland residents is a West Coast bargain: half the cost of Los Angeles or San Diego and a quarter that of San Francisco.



# The Greater Portland Region

### 1 High-tech Hub

The region's nearly 3,900 high-tech businesses — up 5% in the past five years — employ approximately 73,000 workers Greater Portland's high-tech employment is 20% higher than tech-centric Austin.

#### 2 Heart of Wine Country

With 290 of the state's 400 wineries, Yamhill County is often referred to as the heart of Oregon's Wine Country. Of the heart's 16 American Viticultural Areas, or AVAs, six are here in the valley, while no other region can claim more than two.

#### **3** Educated Workforce

A half-million Greater Portland residents (35.4% of the working population) have a BA or higher — that number is growing at a faster pace than in San Francisco, Seattle and San Jose.

And with more than 224,000 students attending one of Greater Portland's 25 largest higher education institutions, that number is growing.

### 4 America's Top Bike-Friendly City

If Amsterdam is the "Bike Capital of the World," Portland is the "Bike Capital of the USA."

Ranked #1 in Bicycling Magazine's 2012 list of Best Bike Cities, Portland is the only large city to earn Platinum status from the League of American Bicyclists and is a paragon of bike-friendliness, with 180 miles of bike lanes and 79 miles of offstreet bike paths.

#### **5** Metro Safety

Greater Portland has a per capita crime rate that is half that of San Francisco, Los

#### 6 Weather

The region enjoys a temperate climate, with an average temperature of 76 F (24.4 C) in July and 39.6 F (4.2 C) in January.

# **7** Getting Around in Greater Portland

An impressive light rail network helps keep commute times manageable. Greater Portland residents enjoy an average 25 minute commute —that's faster than commutes in Austin, San Francisco, Seattle and San Diego.

You can even plan your trip online.
Trimet's regional multimodal trip planner is an interactive trip planning tool that allows the user to plan their trip using multiple modes of travel including biking, walking, park and ride, etc. http://rtp.trimet.org/#/

Nearly 36,000 greater Portland-Vancouver residents walk to work — twice the number of Austin and three times that of Albuquerque.

### 8 World-class Skiing

Nearly year-round skiing, snowboarding and other winter activities are just over ar hour away. Driving distance from Portland to Mount Hood = 56 miles /90 km

# **Key Sectors**

A rich history of innovation and access to breathtaking natural beauty make the Portland-Vancouver region a worldclass destination for business and life. Learn more about the four key areas that make Greater Portland what it is.

#### ATHLETIC & OUTDOOR

People in Greater Portland don't just think outside the box, we think outside altogether. We find inspiration everywhere, from Forest Park to the Columbia River Gorge to the Cascade Mountain Range. Greater Portland-Vancouver's athletic and outdoor cluster is not only a national design hub but also the leading global center for the industry. Super companies and leading brands—including Nike, Columbia Sportswear, Adidas and Leatherman—call this area home.

And our design ecosystem is not just for the big guys: athletic and outdoor entrepreneurs have a welcome place here too. Keen Footwear, founded in Alameda, California in 2003, relocated its headquarters to Portland in 2006. Since then, the small startup has grown to a 100-person firm with an estimated sales of \$130 million.

#### CLEAN TECH

Clean, green and sustainable—these concepts define the Greater Portland region. Add a skilled technical workforce in electronics, semiconductors and batteries, and it's no wonder this area is leading the way in clean technology.

With the region's penchant for innovation and its unique concentration on clean-tech and energy talent, Greater Portland is home to renewable energy giants like Vestas America and Iberdola Renewables. Clean tech is not just an economic strategy here—it's a competitive advantage.

Thanks to an established network of industry experts and thought leaders, as well as low-cost energy, water, and office space, the clean-tech sector here is as competitive as anywhere in the world.

#### ADVANCED MANUFACTURING

Innovation is in Greater Portland's DNA; it's how we stay ahead of the game. Advanced Manufacturing in Greater Portland—known for cutting-edge products and industry standards—is reinventing and reenergizing itself.

With employment concentration that's twice the U.S. average, metals manufacturing is a cornerstone of the industry. It's no coincidence that Greater Portland companies like Precision Castparts, Schnitzer Steel Industries and ESCO appear on the Fortune 500 and Inc. 5000 lists.

Greater Portland's manufacturing exports have doubled in the last decade, now exceeding \$21 billion annually. Advanced manfacturing, when included with computer & electronics, make up 85% of Oregon's total exports. With a plan for continued growth in regional exports, there's a strong future for advanced manfacturing in the area.

#### SOFTWARE & TECHNOLOGY

Recently named one of the Top 5 Cities for High Tech by The Atlantic—besting Austin and New York—Greater Portland is an enduring technology hub. Recognized globally for its leading opensource community and mobile technology, Greater Portland's software industry is known for developing products and applications that change our way of life.

Dubbed "Techlandia" by the Technology Association of Oregon, Greater Portland is not just a place, but a "state of mind . . . where creativity and passion meet technology." The tech industry here has a deep history of innovation, starting with the establishment of Tektronix in 1946. Since 1974 Intel Corporation has anchored Oregon's software and technology industry; today it's one of the state's largest private employers. Success at a global level has added to the atmosphere of innovation and collaboration that make Greater Portland a high-tech leader with a strong start up culture.

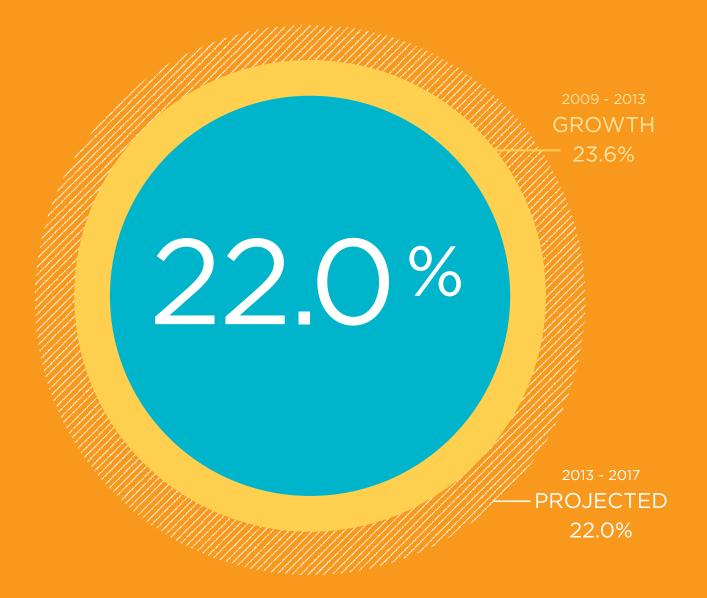
# **ECONOMY**

Greater Portland has the advantage of drawing on a growing talented, diverse, and educated workforce. In fact, 35.4% of the working population has a BA or higher – 10% increase over 2007 and a pace that is faster than San Francisco, Seattle and San Jose. More than twenty colleges and universities in the metro area enroll 60,000+ students.



# JEFF GAUS PROLIFIQ SOFTWARE

Founded in 1999, Prolifiq Software is located in Beaverton and creates mobile software for life sciences, technology and visual media customers.

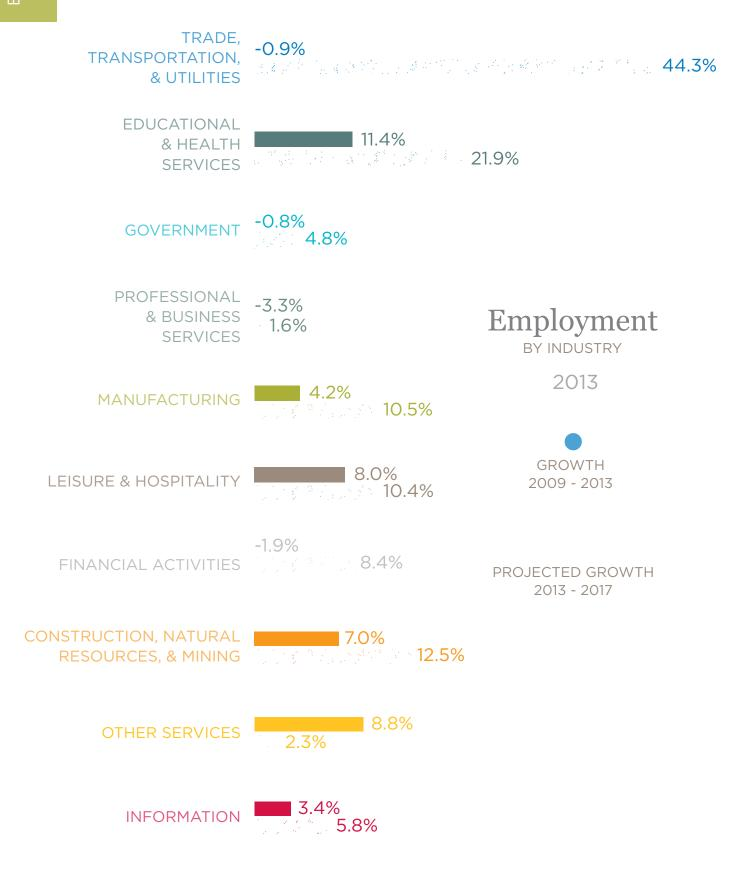


5-Year GRP Growth and Projection

TRADE. TRANSPORTATION, & UTILITIES 14.4% **EDUCATIONAL** & HEALTH **SERVICES** 14.3% **GOVERNMENT** 13.7% **PROFESSIONAL** & BUSINESS **SERVICES** 11.5% **MANUFACTURING** 10.1% LEISURE & HOSPITALITY 6.1% FINANCIAL ACTIVITIES **Employment** BY INDUSTRY 2013 CONSTRUCTION, NATURAL 4.9% RESOURCES, & MINING 3.4% OTHER SERVICES

2.2%

**INFORMATION** 



# **Total Employment**

With more than
1.02 million workers,
greater Portland
boasts the 5th largest
workforce on the
west coast.

# Growing employment base

Despite an on-going national recession, greater Portland's employment base grew by 4% in the past five years — faster than San Diego, San Francisco and Los Angeles.

# Employment projection

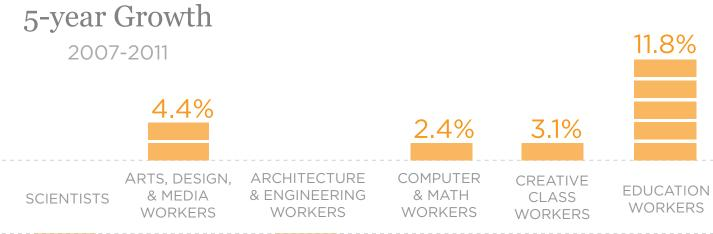
By 2017, greater Portland's employment base is projected to grow 11% to 1.1 million — the largest growth among all major west coast metros.

# Gross regional product

Portland-Vancouver's gross regional product now tops \$150 billion – nearly 31% larger than Austin's and four times that of Albuquerque. The region's GRP is projected to increase 22% to \$183 billion by 2017.



PHOTO: TRAVEL OREGON





-21.2%

# Growth by Occupation

#### Creative class

With approximately 323,000 workers, greater Portland's creative class workforce is 8% larger than the J.S. average — up 3% over 2007.

#### **Scientists**

Approximately 9,600 scientists call Portland-Vancouver home — 16% more than the U.S. average.

# Artists and entertainers

Nearly 16,000 designers, entertainers and artists work in greater Portland, which is up 4.4% in the last five years and more than 20% greater than the U.S. average.

### Computer geeks

Portland-Vancouver's computer and mathematica talent base, approximately 30,000 workers, is 13% larger than the U.S. average.

# Architects and engineers

Portland is home to 27,000 architects and engineers

— a talent base that's

48% larger than
the U.S. average.

#### Professional and business services

More than 139,000 greater Portland residents are employed in the region's professional services sector — 11% increase over 2007.

The sector's
employment is projected
to grow 22% — the
largest increase for
any major metro on
the west coast.

# Trade and transportation

With more than
196,000 workers,
greater Portland's trade
and transportation
sector accounts for
nearly 20% of the
region's employment
base. The sector
is expected to grow

# INNOVATION

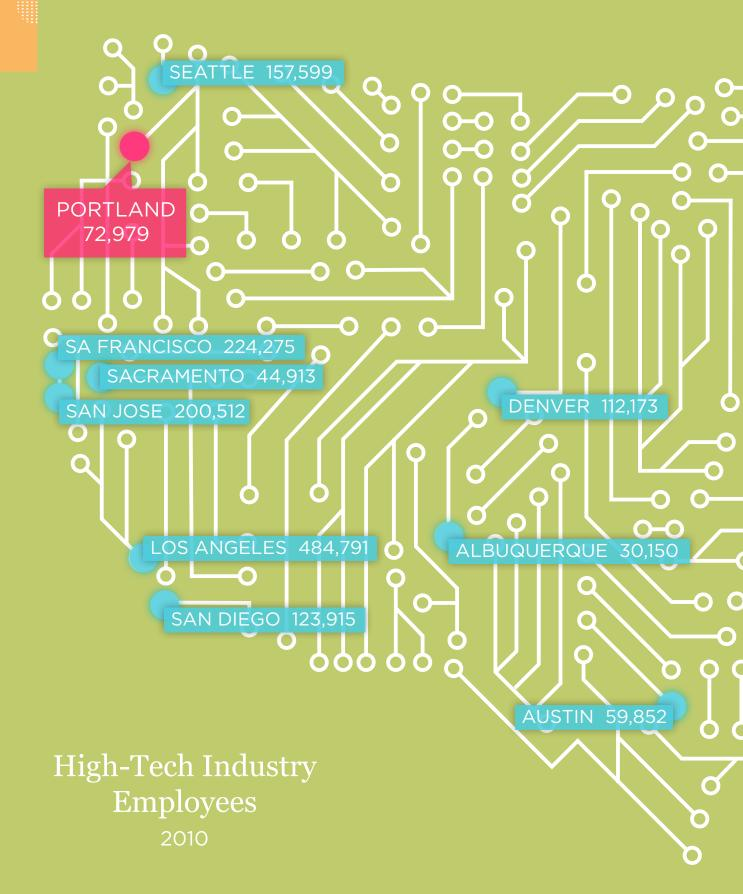
Recognized globally as a leader in software, clean-technology and athletic/outdoor industries, Greater Portland develops products, applications and methods that improve our lives. The region's history of innovation and collaboration helped to establish its strong startup culture and make it a high-tech hub.

We moved
Lucid Energy here
from the Midwest
primarily because I
believed that Portland
is the best place on
the planet to have
a clean tech
company.

# GREGG SEMLER LUCID ENERGY PRESIDENT + CEO

Lucid Energy's mission creates a new way for industries — particularly those that use large amounts of water and electricity — to turn the untapped energy of moving water into cost-saving, renewable energy.





**Patents** 

2006-2010

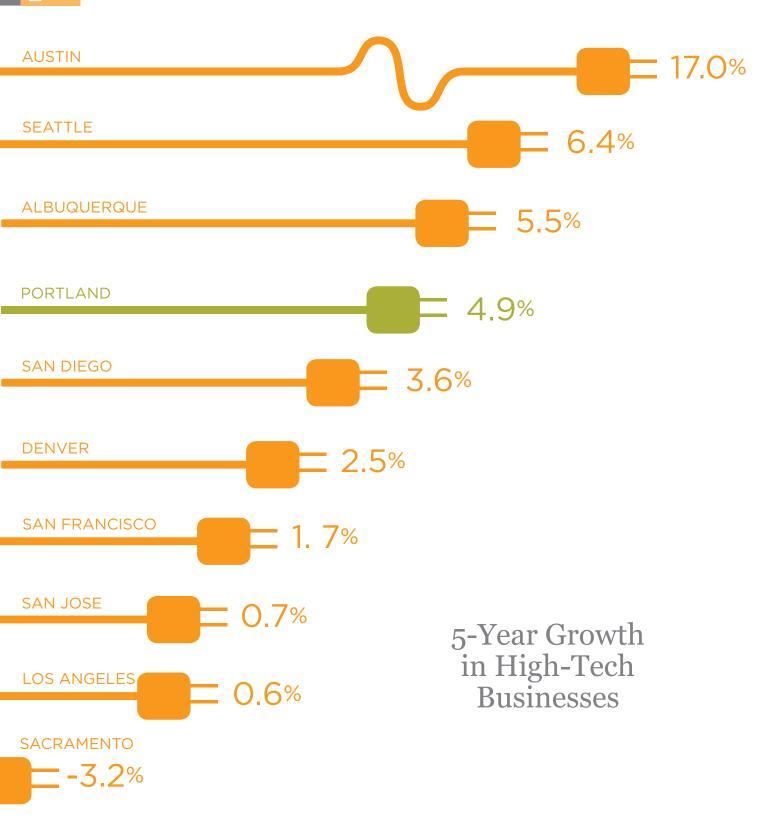
**TOTAL PATENTS** 



Patents 2013

PATENTS PER 100K RESIDENTS

28.3	ALBUQUERQUE
129.7	AUSTIN
28.0	DENVE
38.0	10s An.
/5.5	PORT
21.5	SACRA
95.0	SAM
140.3	SANFO
526.5	SANJOS
113.0	SEATTLE



## Inc. companies

Greater Portland is home to 42 Inc. 5000 companies—7 of which are part of the Inc. 500, America's fastest-growing companies.

Element Technologies earned the region's top spot: 42/500.

# High-tech businesses and employment

The region's nearly 3,900 high-tech businesses — up 5% in five years — employ approximately 73,000 workers. Greater Portland's high-tech employment is 20% greater than tech-centric Austin.

### **Patents**

Greater Portland's patents per capita (75.3 per 100K residents) is two times that of Los Angeles and almost three times that of Albuquerque and Denver.

In five years, greater Portland accumulated nearly 8,200 patents
— that's 25% more than
Albuquerque, Denver and Sacramento.

## Freelancers

More than 154,000 freelancers call Portland-Vancouver home an 8% increase in five years, compared to Seattle's 4% growth or San Jose's 5%.



PHOTO: LUCID ENERGY

# \$1,075,280,000

Venture Capital in the Northwest

# EXPORTS & MANUFACTURING

Greater Portland is a trading region and is one of only a few metro areas to have doubled export value during the last decade. The region lays claim to two ports giving the region easy and direct access to overseas shipping and receiving services and 13 air-cargo carriers run with non-stop service to Seoul.



PORTLAND 18.2%  SAN JOSE 18.0%
SEATTLE 13.7%
11.2%  LOS ANGELES 10.9%
AUSTIN 10.5%  ALBUQUERQUE 9.3%  SAN DIEGO 9.3%
7.2% SACRAMENTO 5.9%
Export Share
of Gross Regional Product (GRP) 2010

## **Export GRP**

Exports account for nearly 19% of Greater Portland's gross regional product — approximately twice that of Denver (9%) and Austin (10%).

## **Export-driven**

Greater Portland
exported \$21.2 billion —
more than Austin, Denver
and Sacramento combined
— in goods and services
in 2010 — up 11% in
five years.

## **Export Employment**

Approximately 143,000
Greater Portland residents
are employed in export-related
jobs — up 3% in five years,
while other metros such
as Austin, Seattle, and
Los Angeles lost
export jobs.

## Manufacturing Employment

Greater Portland's manufacturing sector accounts for nearly 177,000 jobs in the region — twice that of Denver and Austin combined. Its projected 13% growth by 2017 is the strongest of any major metro on the West Coast.

## Manufacturing Businesses

The region is home to approximately 3,100 manufacturing businesses — that's more than San Jose, San Diego or Denver.

142,384

Total Export-Related Jobs

2010

\$21,277,300,000

GROWTH 2006-2010: +11.0%

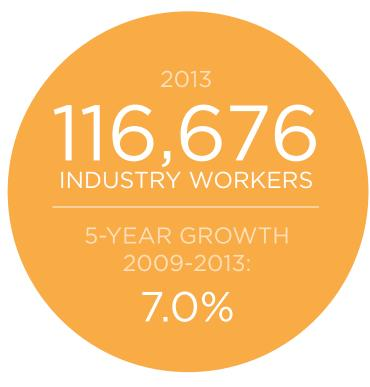
Real Total Exports (in 2010 dollars)

2010

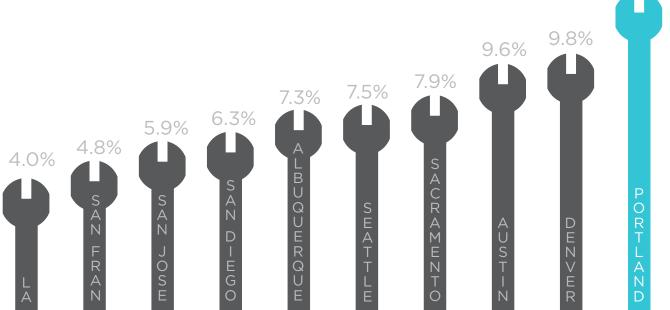
PHOTO: PORT OF PORTLAND



# Manufacturing Employment and 5-Year Growth



12.5%

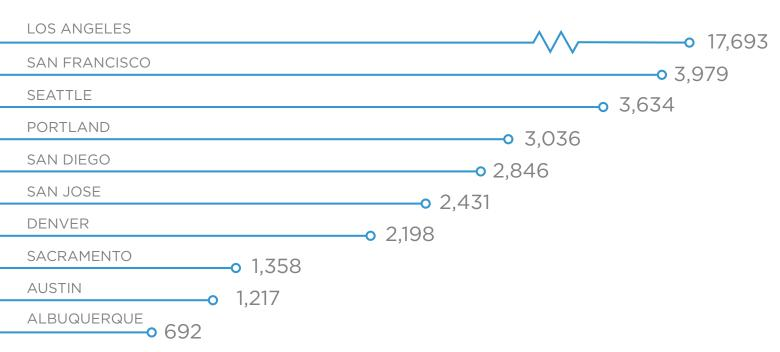


5-Year Manufacturing Employment Projection 2013-2017



PHOTO: PORT OF PORTLAND

# Manufacturing Establishments



# **COST**

Recognized globally for its leading software, clean-technologies, and athletic and outdoor industry center, Greater Portland is known for developing products, applications and ways of doing things that improve our lives. A history of innovation and collaboration led to the establishment of a strong start up culture and high technology hub in the region.

There was a point when potential backers wanted Act-On to relocate to Silicon Valley . . . . in many ways, it's better that we're here. The people in Portland are much more rational. So it's cost. It's stability of work force. It's the attitude."

# RAGHU RAGHAVAN FOUNDER + CEO ACT-ON SOFTWARE

Act-On's cloud-based software allows companies of all sizes—from Fortune 500 to Fortune 5,000,000—to market themselves and engage customers.



**PORTLAND** 

# Rental Costs and Vacancies

**\$24.13** PER SQ FT 13.4% VACANCY

**CLASS A OFFICE** 

\$9.17 PER SQ FT 10.5% VACANCY

**FLEX** 

\$5.33 PER SQ FT 6.9% VACANCY

INDUSTRIAL

\$5.56 PER SQ FT 6.8%

VACANCY

WAREHOUSE

ALBUQUERQUE	\$18.78 14.9%	\$11.46 20.6%	\$6.72 8.3%	\$5.88 7.4%
AUSTIN	\$30.56 12.3%	\$9.42 13.9%	\$6.72 8.9%	\$5.83 7.3%
DENVER	\$26.13 12.4%	\$8.89 13.7%	\$5.97 7.4%	\$4.97 6.2%
LOS ANGELES	\$33.83 17.6%	\$14.6 48.0%	\$7.09 5.0%	\$6.69 4.8%
SACRAMENTO	\$25.84 16.4%	\$9.55 18.9%	\$5.17 13.2%	\$4.62 12.6%
SAN DIEGO	\$31.77 12.3%	\$13.16 14.0%	\$8.49 7.9%	\$9.82 9.4%
SAN FRANCISCO	\$42.44 11.0%	\$21.48 12.4%	\$12.82 6.9%	\$9.60 5.1%
SAN JOSE	\$38.27 15.8%	\$15.40 12.1%	\$7.71 5.7%	\$12.92 9.2%
SEATTLE	\$31.24 11.6%	\$14.22 10.8%	\$7.18 6.0%	\$6.05 5.5%

## Median Household Income

Up more than 2% in the last five years (while decreasing in Los Angeles, San Francisco and Albuquerque), Greater Portland's median household income now exceeds \$57,000 and is expected to increase 16% by 2017.

That projection ranks first among all benchmarks.

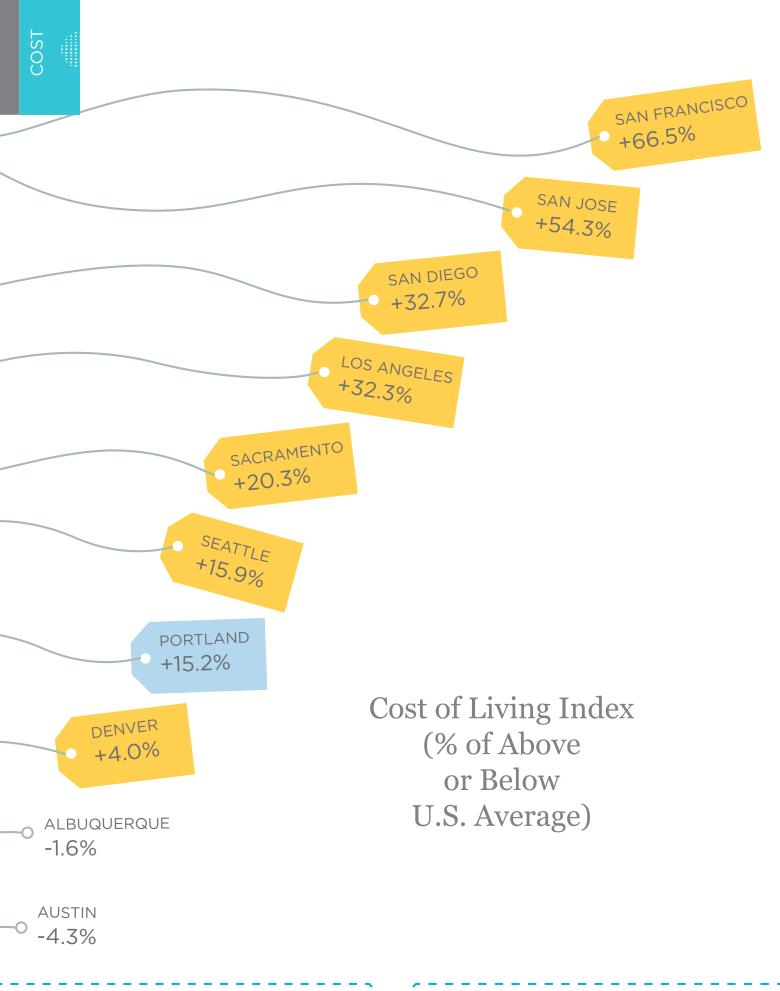
## Apartment rental

An average one-bedroom in Portland-Vancouver rents for \$1,523 a monthly, a thousand dollars less than San Francisco.

## Housing

The median price for an existing single-family house in Greater Portland is 265,750 — 60% less than San Jose and 40% less than Los Angeles.

The region's house stock is expected to appreciate more than 17% by 2017 — second only to Denver (21%).



Median Household Income

2013

\$57,113

5-YEAR **GROWTH** 2009-2013 2.9%

5-YEAR **PROJECTION** 2013-2017 16.1%

\$38,422

**GROWTH** 15.8%

**PROJECTION** 24.3%

Disposable Income per Capita

2013

# \$265,750

5-YEAR
GROWTH
2009-2013
-4.5%

5-YEAR PROJECTION 2013-2017 17.3% Existing
Single-Family
Median Price

2013

SOURCE: IHS GLOBAL INSIGHT 2013

SAN FRANCISCO \$2,541 •

LOS ANGELES \$1,959 -

SAN JOSE \$1,728 -

SAN DIEGO \$1,675 •-

Average
One-bedroom
Apartment
Rent

PORTLAND \$1,523 •

SEATTLE \$1,467 ⊶

SACRAMENTO \$1,198 •

AUSTIN \$941 ⊶

DENVER \$867 0-

ALBUQUERQUE \$730 •



PHOTO: EDMUND GARMAN

Greater Portland's cost of living is 15% greater than the U.S. average, but well below that of the California metros:

San Francisco (67%), San Jose (54%), San Diego (33%), Los Angeles (32%), and Sacramento (20%).

# **EDUCATION**

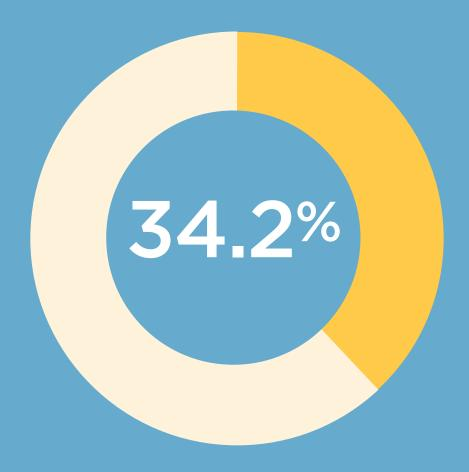
Approaching a million workers, Greater Portland's workforce is one-of-a-kind, with skills and expertise fit for the 21st-century knowledge economy. Approximately 33% of the workforce holds a bachelor's degree or higher, and more than 30% is part of the Creative Class.

Urban Airship couldn't be as successful as it is without tapping the Portland metro's deepening well of talented software engineers. With a 25-year population growth rate of 60.7%, the region has grown twice as fast as Los Angeles and is seeing tremendous growth in bachelor's and advanced degree holders."

# SCOTT KVETON URBAN AIRSHIP CO-FOUNDER + CEO

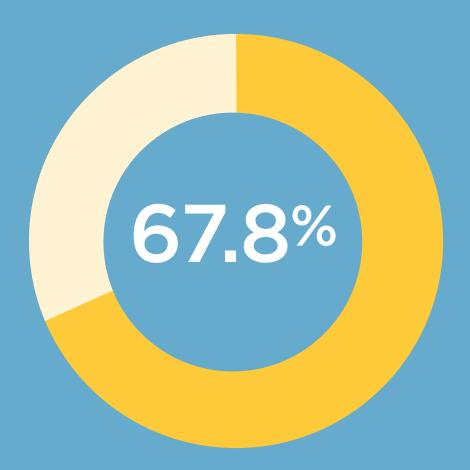
Urban Airship, launched in 2009, is push and in-app solutions company that has signed on more than 25,000 customers, sent out more than 10 billion messages, and connected to more than 100 million mobile devices.





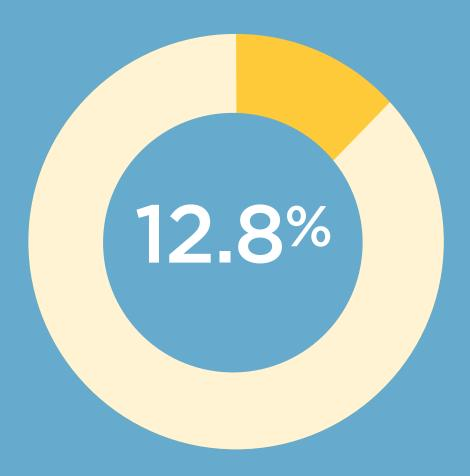
# Educated Workforce % RESIDENTS 25 OR OLDER 2011

**BA OR HIGHER** 



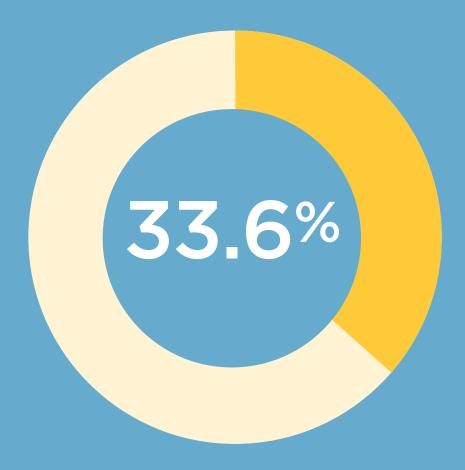
# Educated Workforce % RESIDENTS 25 OR OLDER 2011

**ALL DEGREES** 



# Educated Workforce % RESIDENTS 25 OR OLDER 2011

**GRADUATE DEGREES** 



# Educated Workforce % RESIDENTS 25 OR OLDER 2011

SOME COLLEGE/ASSOCIATE DEGREES



College

2007-2011



College

5-Year Growth

% RESIDENTS

25 OR OLDER

2007-2011

**SOME COLLEGE** 



College

5-Year Growth

% RESIDENTS

25 OR OLDER

2007-2011

**GRADUATE** 

**DEGREES** 

#### **Educated Workforce**

Seven out of every ten Greater Portland residents, 25 or older, have some type of degree: associate's, bachelor's or graduate.

#### BA or Higher

A half-million Greater Portland residents (35.4% of the working population) have a BA or higher – 10% increase over 2007 and a pace that is faster than San Francisco, Seattle and San Jose.

#### Associate's Degrees

The number of Greater
Portland residents with an
associate's degree has grown
9% since 2007, topping
516,000 residents.

# **Graduate Degrees**

Nearly 200,000
Portland-Vancouver residents
(over 30,000 more than
Austin, TX) have a graduate
or professional degree. This
represents a 15% increase
in the past five years.



PHOTO: CONCORDIA UNIVERSITY

More than 224,000 college students attend one of Greater Portland's 25 largest higher education institutions; Portland Community College enrollment accounts for 15% of all students.

# Top 30 Higher Education Institutions By enrollment

Portland Community College

Portland State University

Oregon State University

University of Oregon

Clark College

Chemeketa Community College

Mt Hood Community College

Clackamas Community College

Linn-Benton Community College

Western Oregon University

University of Portland

Lewis & Clark College

Lower Columbia College

Centralia College

George Fox University

Pacific University

Washington State
University-Vancouver

Willamette University

Oregon Health & Science University

Concordia University-Portland

Marylhurst University

Linfield College-McMinnville Campus

Pioneer Pacific College

Warner Pacific College

The Art Institute of Portland

Reed College

Corban University

Columbia Gorge Community College

Heald College-Portland

Concorde Career College-Portland

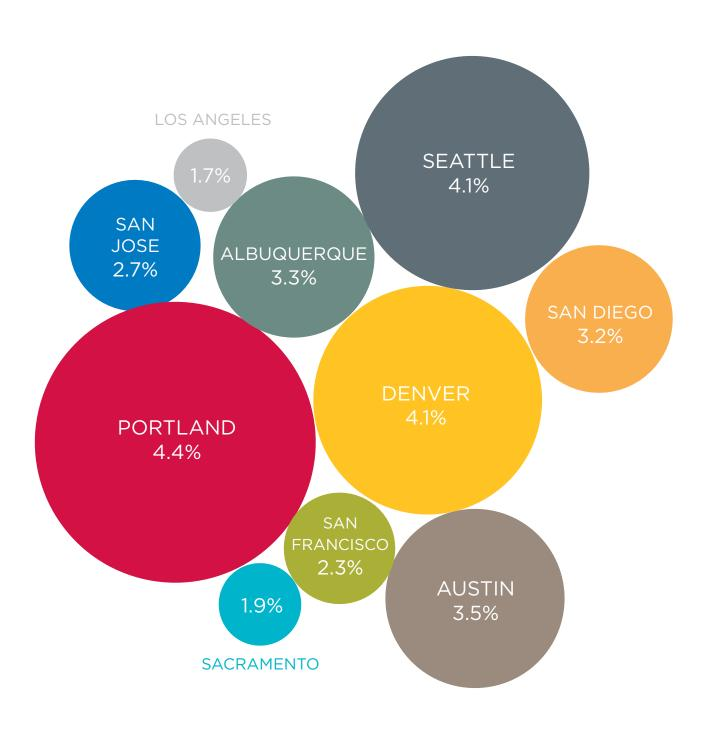
# COMMUNITY

Greater Portland has a quality of place that's hard to beat. Its active population enjoys recreation and the arts, good public transportation and short commute times. Nearly 300 parks, widespread bicycle paths and breathtaking natural beauty add to the high standard of living.



# Residents Who Lived Outside the Region

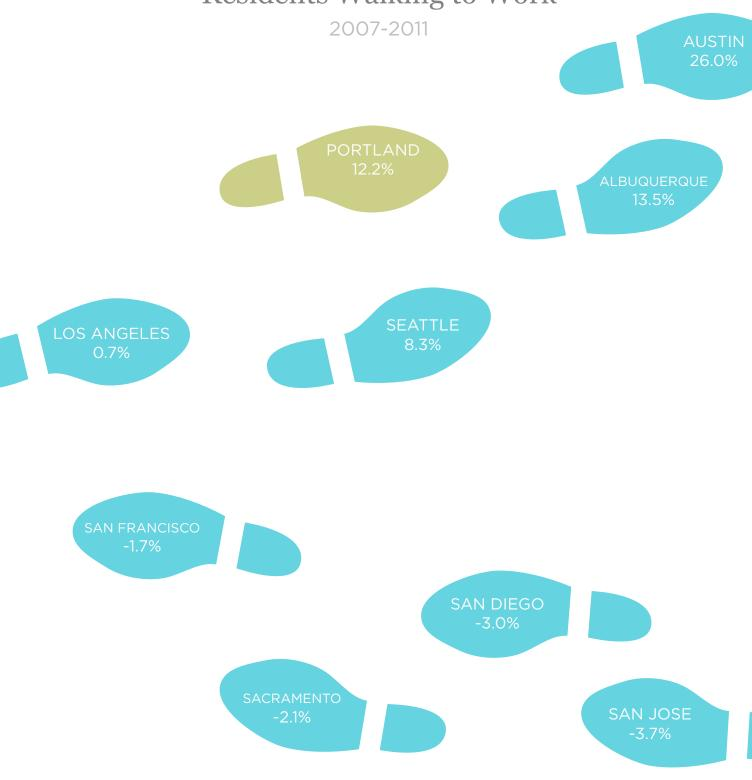
% OF POPULATION 2011




5-Year Growth: Residents Taking Public Transportation 5-Year Growth: Residents Working from Home

0.6%	ALBUQUERQUE	 10.1%
-10.9%	AUSTIN	 49.9%
-5.5%	 DENVER	 4.8%
-0.3%	 LOS ANGELES	 10.2%
12.3%	 PORTLAND	 17.6%
3.1%	 SACRAMENTO	 15.6%
-15.0%	 SAN DIEGO	 3.4%
0.9%	 SAN FRANCISCO	 13.0%
-10.8%	 SAN JOSE	 17.9%
2.8%	SEATTLE	 9.6%

# 5-Year Growth in Residents Walking to Work



# 5-Year Growth in Arts and Recreation Establishments 2006-2010



ALBUQUERQUE
10.6%

AUSTIN
9.5%

DENVER
5.1%

5-Year Growth in Minorities

2007-2011

BLACK RESIDENTS LOS ANGELES **-5.0%** 

PORTLAND 10.2%



SACRAMENTO 2.4%



SAN DIEGO **5.4**%



SAN FRANCISCO
0.1%

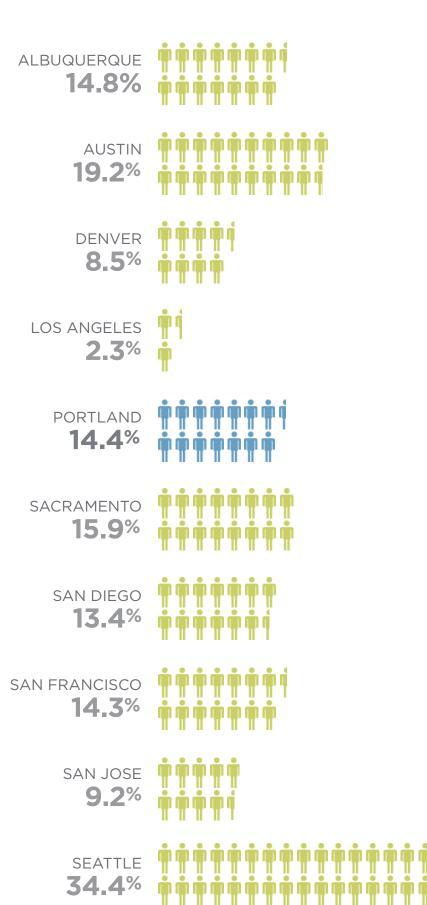


SAN JOSE **9.3**%



**10.6%** 





5-Year Growth in Minorities

2007-2011

HISPANIC RESIDENTS

**ALBUQUERQUE** 8.0%



**AUSTIN** 21.0%



5-Year Growth in Minorities

**DENVER** 18.0%



2007-2011

**NATIVE AMERICAN RESIDENTS** 

LOS ANGELES -5.8%

> **PORTLAND -37.6**%

SACRAMENTO 31.1%



SAN DIEGO 7.5%



SAN FRANCISCO

11.1%



SAN JOSE 34.1%



**SEATTLE** 11.2%



AUSTIN 17.8%

DENVER 2.7%

5-Year Growth in Minorities 2007-2011

FOREIGN-BORN RESIDENTS

LOS ANGELES -1.7% **PORTLAND** 7.8% SACRAMENTO 8.1% SAN DIEGO 9.0% SAN FRANCISCO 4.7% SAN JOSE 1.3% SEATTLE 16.6%

### Moving In

From 2010-2011, nearly 97,000 people moved to the Portland-Vancouver region from another metropolitan area.

#### Arts and Recreation Establishments

Up more than 6% since 2007, Greater Portland has more than 890 arts and recreation establishments, more than Austin and Albuquerque combined.

# **Immigrant Residents**

The region's immigrant population is now composed of more than 282,000 residents - up 7.8% since 2007. This growth is double that of San Francisco and Denver and three times that of San Jose.

#### **Hispanic Population**

Portland-Vancouver's Hispanic population has increased nearly 15% since 2007, topping more than 250,000 residents. This growth has been nearly seven times faster than in Los Angeles.

#### **Average Commute**

Greater Portland residents enjoy an average 25 minute commute faster than commutes in Austin, San Francisco, Seattle and San Diego.



PHOTO: PORT OF PORTLAND

# Air Passengers 2012

TOTAL 14.4 MILLION +5.2% COMPARED TO 2011

INTERNATIONAL 444,239\* +1.1% COMPARED TO 2011 \* 3% OF TOTAL

Air Cargo 2012

211,873

+2.9% COMPARED TO 2011

# Crimes per 100K Residents

PROPERTY CRIMES VIOLENT CRIMES



### KEEP GREATER PORTLAND WITH YOU

Download the free Greater PDX app to access the data and info you need on workforce, cost of doing business, and other demographics...right at your fingertips.

